

# PREHOSPITAL MEDICAL ADVISORY COMMITTEE MEETING AGENDA (PMAC)

PMAC MEMBERS PER POLICY 8202:

Air Transport Provider Representative 11-Kent McCurdy

American Medical Response 5-Douglas Key

BLS Ambulance Service Representative 12-Vacant

Cathedral City Fire Department 5-Robert Williams

Corona Regional Medical Center 1-James Rhee, MD 4-Sharon Salle

County Fire Chiefs' Non-Transport ALS Provide 10-Art Durbin

County Fire Chiefs' Non-Transport BLS Provide 9-Phil Rawlings (Vice Chair)

Desert Regional Medical Center 1-Joel Stillings, D.O 4-Jessica Voigt

Eisenhower Medical Center 1-Frank Domzalski, MD 4-Shellee Fetters

<u>EMT / EMT-P Training Programs</u> 6-Maggie Robles

EMT-at-Large 13 David Olivas

Paramedic-at-Large 14-Paul Duenas

Hemet Valley Medical Center 1-Todd Hanna, MD 4-Victoria Moor

Idyllwild Fire Protection District 5-Patrick Reitz

Inland Valley Regional Medical Center 1-Reza Vaezazizi, MD 4-Daniel Sitar

JFK Memorial Hospital 1-Troy Cashatt, MD 4- Andy Billings

Kaiser Permanente Riverside 1-Jonathan Dyreyes, MD 4-Carol Fuste The Next Meeting of PMAC is on: Monday, January 25, 2016 9:00 AM to 10:30 AM The Towers of Riverwalk 4210 Riverwalk Parkway, Riverside First Floor Conference Rooms

- 1. <u>CALL TO ORDER & HOUSEKEEPING (3 Minutes)</u> Brian MacGavin (Sergeant-at-Arms)
- 2. <u>PLEDGE OF ALLEGIANCE (1 Minute)</u> Brian MacGavin
- 3. <u>ROUNDTABLE INTRODUCTIONS (5 Minutes)</u> Brian MacGavin
- 4. <u>EMS RECOGNITIONS (5 Minutes)</u> Bruce Barton & Dr. van Stralen
- 5. <u>APPROVAL OF MINUTES (3 Minutes)</u> November 9, 2015 Minutes—Dr. van Stralen (Attachment A)
- 6. <u>UNFINISHED / NEW BUSINESS (3 Minutes)</u> Board of Supervisors Approval of PMAC Prehospital Representative to EMCC—Brian MacGavin

## 7. <u>REPORTS & DISCUSSION (30 Minutes)</u>

- **7.1**. Training / Education—Shanna Kissel (Attachment B)
- 7.2. Trauma System—Shanna Kissel (Attachment C)
- 7.3. CQILT—Laura Wallin (Attachment D)
- 7.4. Stroke System—Laura Wallin (Attachment E)
- 7.5. STEMI—Laura Wallin (Attachment F)

## 8. BREAK (10 Minutes)

Coffee and water will be provided in the break room. The meeting will recommence promptly after 15 minutes or by 10:45 depending on the availability of time. A two minute notice and the restarting of the meeting will be announced by the Sergeant-at-Arms.

## 9. <u>REPORTS & DISCUSSION CONTINUED (20 Minutes)</u>

- 9.1. Data System—Scott Moffatt (Attachment G)
- **9.2**. APOD—Patrice Shepherd (Attachment H)
- 9.3. EMSC—Misty Plumley
- 9.4. Mask Ventilation Training—Dr. van Stralen

Loma Linda University MC Murrieta 1-Kevin Flaig, MD 4-Jennifer Orr

Menifee Valley Medical Center 1-Todd Hanna, MD 4-Janny Nelsen

Kaiser Permanente Moreno Valley 1-George Salameh, MD 4-Katherine Heichel-Casas

Palo Verde Hospital 1-David Sincavage, MD 4-Camelita Aquines

Parkview Community Hospital 1-Chad Clark, MD 4-Guillean Estrada

Rancho Springs Medical Center 1- Zeke Foster, MD 4-Marie Dempster

<u>Riverside Community Hospital</u> 1-Stephen Patterson, MD 4-Sabrina Yamashiro

<u>Riverside County Fire Department</u> 5-Scott Visyak 8-Tim Buckley

<u>Riverside County Police Association</u> 7-Sean Hadden

<u>Riverside University Regional Medical Center</u> 1-Melanie Randall, MD 4-Kay Schulz

San Gorgonio Memorial Medical Center 1-Richard Preci, MD 4-Trish Ritarita

<u>Temecula Valley Hospital</u> 1-Pranav Kachhi, MD 4-Jacquelyn Ramirez

<u>Trauma Audit Comm. & Trauma Program Managers</u> 2-Tito Gorski, MD 3-Shane McMurphy

Ex-officio Members

1-Cameron Kaiser, MD, Public Health Officer
2-Daved van Stralen, MD, REMSA Medical Director (Chair)
3-Bruce Barton, REMSA Director
4-Brian MacGavin, REMSA Assistant Director (Sergeant-at-Arms)
5-Jan Remm, Hospital Association of Southern California
6-Jeff Grange, MD, LLUMC
6-Phong Nguyen, MD, Redlands Community Hospital
6-Rodney Borger, MD, Arrowhead Regional Medical Center

10. ANNOUNCEMENTS & SERVICE RECOGNITIONS (10 Minutes)

**10.1.** Service Recognitions—Bruce Barton & Dr. van Stralen

**10.2**. Announcements—Brian MacGavin

This is the time/place that committee members and non-committee members can speak on items not on the agenda but within the purview of PMAC. Each announcement should be limited to two minutes unless extended by the PMAC Chairperson.

#### 11. NEXT MEETING / ADJOURNMENT (1 Minute)

April 25, 2016–4210 Riverwalk Parkway First Floor Conference Rooms

Purpose of Discussion and Ground Rules:

Purpose: For EMS participants to articulate personal knowledge and experience while developing discussion skills

The Sergeant-at-Arms will display a yellow colored sign visible to the speaker indicating a two minute warning and a red colored sign indicates the speaker needs to stop talking. The Sergeant-at-Arms may have to remind participants of the ground rules.

All participants should ensure the following ground rules are observed:

1) Adhering to the time limits

- 2) No criticisms or offering advice
- 3) No interruptions—only one person speaks at a time
- 4) Explanations are accepted, not excuses
- 5) Ask or explain with "what, how or when" but not "why"
- 6) Speak from personal knowledge and experience; use anecdotes

7) Claims to supporting information, e.g., books, articles, etcetera must be available for review before the meeting

\*\*\*Members need to sit at the table with name plates in order to identify members and ensure accurate counts of votes

Please come prepared to discuss the agenda items. If you have any questions or comments, call or email Brian MacGavin at (951) 358-5029 / bmacgavin@rivcocha.org. PMAC Agendas with attachments are available at: <u>www.rivcoems.org</u>. Meeting minutes are audio recorded to facilitate dictation for minutes.

## PMAC Draft Minutes November 9, 2015

ΤΟΡΙϹ	November 9, 2015 DISCUSSION	ACTION
1. CALL TO ORDER &	Discossion	Brian MacGavin commenced
HOUSEKEEPING		the meeting at 9:00 AM and
		announced housekeeping
		items.
2. PLEDGE OF ALLEGIANCE		Scott Visyak commenced the
		Pledge of Allegiance.
3. ROUNDTABLE INTRODUCTIONS		Self-introductions were
		conducted by Brian MacGavin.
4. APPROVAL OF MINUTES		Meeting minutes from the last
		PMAC meeting, September 21, 2015 were reviewed and
		accepted without changes.
5. UNFINISHED / NEW BUISINESS		accepted without changes.
5.1. PMAC Prehospital	Brian MacGavin announced that, since the	PMAC elected Brett Offutt as
Representative on EMCC	last PMAC meeting, nominations are being	their Pre-hospital provider
Brian MacGavin	accepted for the prehospital PMAC	representative to EMCC.
	representative on EMCC. Bret Offutt was the	
	only nomination received.	
5.2. 2016 PMAC Meeting Dates	Proposed 2016 PMAC meeting dates were	PMAC approved of the 2016
Brian MacGavin	presented (Attachment B to the agenda).	meeting dates.
	Typically PMAC has met five times a year.	
	The attached schedule proposes that PMAC meets quarterly on the fourth Monday of the	
	month at the beginning of each quarter.	
6. MEDICAL DIRECTOR'S VISION &	month at the beginning of cach quarter.	Information only.
TOPICS FOR DISCUSSION		
6.1. Medical Director's Vision	Dr. van Stralen discussed the direction he	Information only.
"Doing Better"	wants for Riverside County EMS. Accepting	
	criticisms to do better, applying practical	
	wisdom and the importance of telling stories.	
6.2. Feedback Topic: PMAC	There was discussion about whether PMAC	Dr. van Stralen decided that
Discussion on the feedback	would like to continue sharing personal	feedback topics, the sharing of
topics	experiences in this forum: It was a	personal stories, would no
	suggestion to have case study sessions lead by the Medical Director in a different forum.	longer be part of PMAC. A case study feedback forum
	Another suggestion was to keep it in this	would be setup following
	forum while paramedic students were	PMAC meetings.
	present. Another suggestion was to have	
	case reviews after PMAC meetings and at	
	base hospital meetings.	
7. REPORTS & DISCUSSION		
7.1. EMCC – Brian MacGavin	At the last EMCC meeting on October 7,	Information only.
	Bruce presented a letter from the State EMS	
	Authority (EMSA) outlining deficiencies in	
	REMSA's submission of the 2013 EMS Plan	
	update. REMSA has concerns with changes	
	requested by EMSA not vetted though an	
	approval process. REMSA will be preparing a response to be shared with EMCC before its	
	response to be shared with EIVICC before Its	

# **PMAC Draft Minutes**

	November 9, 2015	
	submission to EMSA. The EMS System	
	Strategic Plan Implementation is being	
	reported and discussed at EMCC meetings. If	
	anyone wants further information they can	
	review EMCC minutes and get information of	
	REMSA's website. An update on the EMD	
	formation and organizational changes were	
	shared at the last EMCC meeting. SB 287 was	
	signed by the Governor requiring AEDs to be	
	placed in newly constructed commercial	
	building after January 1, 2017.	
7.2. Training / Education	Misty announced there will be a free online	Information only.
Misty Plumley	ICS courses, starting in January, offered by	
	Texas A&M Engineering Extension Service	
	(TEEX) https://teex.org/Pages/Class-Calendar	
	( <u>,</u>	
	There will be a free CE workshop after	
	today's PMAC meeting in the Lemon and Line	
	Conference Rooms.	
	There will be two capnography classes	
	offered by Riverside County Fire Department	
	on November 19 & 20. Please RSVP with	
	Tom Booth at (951) 906-9537 or email Tom	
	at: <u>Thomas.booth@fire.ca.gov.</u>	
7.3. Trauma System	There have been 53 patients involved with	Information only.
Misty Plumley	the TXA study with eight fallouts. Vital signs	
	are needed to be taken during the	
	administration of TXA.	
	REMSA and ICEMA are working on bench	
	marks for trauma care using the ACS Orange	
	book and refining continuation of care	
7.4. CQILT	Laura reminded everyone that improved	Information only.
Laura Wallin	compliance is needed in submitting data as	
	required in CQI plans from all organizations.	
	At the last CQILT meeting there was	
	discussion on the process for policy review	
	and updates.	
7.5. Stroke System	At the last stroke committee meeting, on	Information only.
Laura Wallin	October 14, 2015, we discussed raising	,-
	awareness of stroke symptoms. There was a	
	brief explanation of the Frontier Trial.	
8. BREAK		10 minutes.
9. REPORTS & DISCUSSION CONT.		
9.1. Data System	REMSA is moving forward with ImageTrend	Information only.
Scott Moffatt	and the Licensing Management System (LMS)	
	is currently in use. EMS personnel are	
	encouraged to log into LMS to update their	
	contact information. Scott mentioned using	
	contact information. Scott mentioned using	l

## PMAC Draft Minutes

	PIVIAC Draft Minutes	
	November 9, 2015	
	ImageTrend's NFRS for fire reporting and	
	Hospital Hub for hospital reporting. The	
	NEMSIS 3 data set is proving to be more	
	complicated than imaged requiring more	
	time to complete ePCRs.	
9.2. Mask Ventilation Training	Dr. van Stralen gave an update on the mask	Information only.
Dr. van Stralen	ventilation trainings. He emphasized its	
	importance and encouraged others to take	
	the training and collect data on mask	
	ventilation incidents.	
9.3 Comments for ECG Monitor	The cardiac monitor specification comment	Information only.
Specifications	period is over and two comments were	information only.
Misty Plumley	received. The specifications set requirements	
whisty Flathiey	for cardiac monitors regardless of who	
	manufactures it. The comments and the	
	specifications were reviewed for PMAC.	
9.4. Comments for Policy Changes	Misty reviewed comments and changes to	Information only.
	policy 3301 Drug and Equipment List and	information only.
Misty Plumley	4403 Ventricular Assist Devices. REMSA will	
	be adhering as much as possible to the	
	federal guidelines for EMSC equipment.	
	There were no comments received on the	
	changes to Policies: 5401 STEMI Receiving	
	Centers, 5701 Stroke Centers and 4503	
A.F. 4805.5	Suspected Stroke.	
9.5. APOD Report	APOD overall hours have decreased for	Information only.
Patrice Shepherd	September and October has a similar trend.	
	Volume has been slightly up for these months	
	as well. The APOD redirect pilot program will	
	continue in Riverside County. There will be	
	discussions, this Thursday, to determine if	
	ICEMA will continue the redirect pilot in San	
	Bernardino County. The APOD Regional TF is	
	still promoting the use of the Transfer of Care	
	Module (TOC) only a few hospitals are using	
	part of the time.	
10. ANNOUNCEMENTS	Dr. van Stralen announced that he was at the	Information only.
	research meeting for trauma at Riverside	
	University Hospital. The orthopedic surgeon	
	said they had eight patients with unstable	
	cervical spine fractures within a month	
	period that had to go to surgery and only two	
	of them had spinal cord involvement.	
	Karen Petrilla stated that EMS personnel	
	should log into the License Management	
	System (LMS) to update their profiles.	
	However, they cannot complete an	
	application unless they are within six months	
	of their credential's expiration date. The	

# PMAC Draft Minutes

	November 9, 2015	
	applications submitted through LMS still need to be processed and approved by REMSA.	
	Brian MacGavin announced for everyone to update their contact information on the sign- in sheet.	
	Laura Wallin announced that there will be a HIE Summit on April 19 & 20, 2016 in Garden Grove.	
	Bob Fontaine suggested having student representation on PMAC	
	Misty Plumley announced that there are flyers for the capnography classes in the back of the room.	
11. NEXT MEETING / ADJOURNMENT	January 25, 2016	Information only.

DATE: January 11, 2016

TO: PMAC

FROM: Misty Plumley, EMS Specialist

SUBJECT: 2016 Protocol/Policy Training Update

Protocol and Policy Update training has been started, with our first training session on January 13, 2016.

Training curriculum available at: <u>http://remsa.us/documents/programs/education/</u>. All prehospital receiving centers ED staff are encouraged to review the training materials. Additionally ED staff are welcome to attend training courses with various providers throughout 1<sup>st</sup> quarter 2016.

Protocol Update Courses (PUC) consist of training on Mechanical Circulatory Support (REMSA 4403); Stroke Assessment and Care (REMSA 4503 and 5701) and Physician's Orders for Life Sustaining Treatment (POLST) law changes/form updates. The TXA Trial Study results thus far are also being reviewed and discussed.

ACTION: Informational only, no action required.

- DATE: January 11, 2015
- TO: PMAC

FROM: Shanna Kissel, REMSA Trauma Nurse Coordinator

#### SUBJECT: Trauma Program

- 1. TXA Study Update- June 1, 2015- January 5, 2016
  - 59 Patients received TXA within criteria
  - 10 Missed opportunities for TXA
  - 4 Patients received TXA out of criteria
  - Regional TXA meeting scheduled For January 28<sup>th</sup> to review first 6 months of data
  - TXA update will be included with PUC. No new regional education coming out.
- 2. 2015 HEMS call volume update

**DATE:** January 11, 2016

TO: PMAC

FROM: Laura Wallin, RN IV, CEN, EMS Specialty Center Coordinator

SUBJECT: CQILT

CQILT has decided that we will continue monitoring the same indicators in 2016 as we did in 2015 to ensure that valid, reliable data is submitted and that we have a good baseline. Indicators being monitored include:

- Missed STEMIs
- Scene time for suspected STEMI patients
- Glucose testing for suspected stroke patients
- Scene time for suspected stroke patients
- Direct transport to designated stroke centers for suspected stroke patients
- Cincinnati Stroke Scale performed on suspected stroke patients
- % of cardiac arrest patients transported to a hospital
- Prehospital cardiac arrest patients with ROSC (Utstein criteria)
- Prehospital cardiac arrest survival to ED discharge (transfer or admission to hospital)
- Prehospital cardiac arrest survival to hospital discharge
- Prehospital cardiac arrest survival to hospital discharge with a CPC score of 1 or 2
- Number of community CPR classes offered (include Hands-Only CPR)
- Number of people trained in the community CPR classes
- Number of times a BLS/CCT unit ran Code 3 and notified REMSA

In quarter 1, 65.2% of base hospitals, ALS transport providers, ALS and BLS First Responders and BLS CCT transport organizations submitted data. In quarter 2, 69.70% submitted data. In quarter 3, 90% submitted data. At this point, we have reached out to our Prehospital Receiving Centers to request data from them on these indicators as well, giving us a better overall idea of our entire EMS system. Data will be reported only at the CQILT meetings until we are able to get reliable, valid data from all providers and hospitals.

**DATE:** January 11, 2016

TO: PMAC

FROM: Laura Wallin, RN IV, CEN, EMS Specialty Center Coordinator

SUBJECT: Stroke System

All 11 of the Riverside County EMS Agency designated Stroke Centers have achieved certification as Primary Stroke Centers from The Joint Commission. This is a very difficult certification to achieve, and we would like to congratulate all of our Stroke Centers for their accomplishment. REMSA designated Stroke Centers include the following:

- Primary Stroke Center:
  - o Corona Regional Medical Center
  - o Inland Valley Medical Center
  - Kaiser Moreno Valley Medical Center
  - o Kaiser Riverside Medical Center
  - Parkview Community Hospital
  - Rancho Springs Medical Center
  - o Riverside Community Hospital
  - Riverside University Health System
  - o Temecula Valley Hospital
- Interventional Stroke Center:
  - o Desert Regional Medical Center
  - Eisenhower Medical Center

DATE: January 11, 2016

TO: PMAC

FROM: Laura Wallin, RN IV, CEN, EMS Specialty Center Coordinator

SUBJECT: STEMI System

STEMI data from the 2<sup>nd</sup> and 3<sup>rd</sup> quarter of 2015 will be presented. The data can be accessed on Friday, January 22, 2015 at <u>http://www.remsa.us/documents/programs/stemi/20160125-STEMI-Data</u>.

The STEMI System Committee met on January 21, 2015. A report from the meeting will also be given at the PMAC meeting.

Attachment G Page 1 of 1

#### FOR CONSIDERATION BY PMAC

DATE: January 07, 2016

TO: PMAC

FROM: Scott Moffatt, EMS Specialist

SUBJECT: EMS Data System

Image Trend'sLicense Management System (LMS) has been implemented for credentialing purposes at:

#### https://ca.emsbridge.com/remsa/

Elite (NEMSIS 3 ePCR), and additional ImageTrend modules such as Hospital Hub and the NFIRS tab are being prepared for system wide implementation. Please see the County's contract with ImageTrend at:

http://rivcocob.org/proceeds/2015/p2015\_06\_16\_files/03-39001.pdf

A month to month extension of the Sansio contract can be viewed

at: http://rivcocob.org/proceeds/2015/p2015\_06\_16\_files/03-

#### <u>38001.pdf</u>

If you have not already done so please identify a single point of contact at your agency/service/hospital that is able to coordinate communications regarding: prehospital personnel and their credentials, prehospital vehicles, CAD integration with ePCR, ePCR hardware/training/use/administration, critical care transport ePCR needs, and use of EMS data for reporting and CQI purposes. This person should establish communication with Dana Diaz at the EMS Agency.

#### ACTIONS:

Advise your staff to "Claim Your Account" (personnel that are or have been credentialed by REMSA) or "Create Account" (personnel that are new to REMSA) at <a href="https://ca.emsbridge.com/remsa/">https://ca.emsbridge.com/remsa/</a>.

Contact Dana Diaz at REMSA to officially identify your organization's single point of contact for EMS data system implementation.

Assign staff to review the ePCR setup in our Test Agency and communicate these assignments to Dana Diaz.

DATE: January 11, 2016

TO: PMAC

FROM: Patrice Shepherd, REMSA

SUBJECT: Ambulance Patient Offload Delay Report

ATTACHMENT: Ambulance Patient Offload Delay Report (the following five pages)

The current Ambulance Patient Offload Delay Report contains data through the end of December 2015. Data by month for the last three months is available for each hospital on the last page of the report. As the report continues to be refined and improved, some graphs and data analysis methods may change.

Ambulance Patient Offload Delay Data



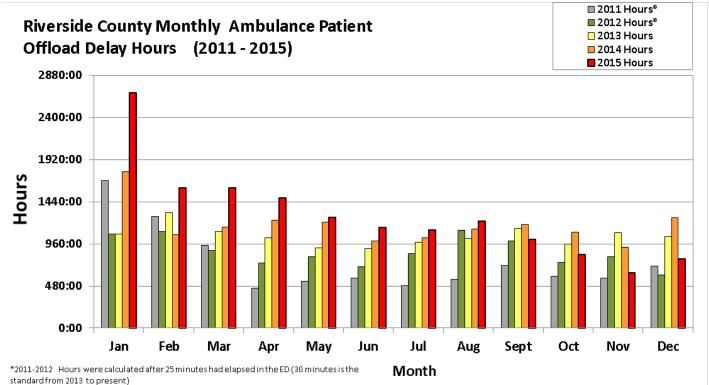
# AMBULANCE PATIENT OFFLOAD DELAYS

January 7, 2016

Prepared by the Riverside County EMS Agency: January 2016

# RIVERSIDE COUNTY AMBULANCE PATIENT OFFLOAD DELAYS HISTORICAL COMPARISON

Data provided illustrates total ambulance patient offload delay time (hh:mm) by month for 2011-2015(present month) from hospitals within Riverside County. To qualify for this chart, the duration of offload delay must be greater than 30 minutes (2013 and forward) and only the time period after the first 30 minutes is summed. Prior to 2013, offload delay data used a 25-minute standard.



## Total Annual Hours\* and Ambulance Patient Offload Delays by hospital, 2011 to 2014

	2011		2011 2012 201		2013	3	2014	
Hospital	Total Hours*	Offload Delays	Total Hours*	Offload Delays	Total Hours*	Offload Delays	Total Hours*	Offload Delays
RCH	1571:42:46	3352	2198:41:11	3953	2712:32:25	5978	2984:29:25	7488
Kaiser	173:06:25	559	151:16:22	472	196:02:59	496	201:38:58	748
Parkview	1371:19:18	2435	1881:03:47	2833	1171:41:25	2037	1694:56:01	2887
RCRMC	545:44:19	1535	892:20:22	2276	1107:06:11	2375	1007:19:37	2547
Corona	1539:56:42	2550	1694:56:09	2803	1717:47:56	2522	1845:33:25	2912
Moreno Valley	285:04:10	824	268:19:32	809	420:59:39	888	545:55:06	1259
Menifee	568:04:22	1210	322:28:21	791	725:38:26	1158	733:35:51	1383
LLUMC- Murrieta	61:57:57	179	265:40:04	675	888:15:15	1411	963:34:24	1756
Inland Valley	879:15:32	1671	949:05:59	2134	643:33:09	1307	432:21:44	1112
Rancho Springs	577:15:19	1209	136:57:10	417	137:27:11	326	76:31:30	247
Temecula Valley					10:07:03	28	139:03:35	446
Hemet	1060:21:22	2980	1081:16:55	2720	2535:17:35	4151	3112:04:15	5387
San Gorgonio	215:17:12	568	222:07:47	595	127:45:02	298	157:47:22	483
Eisenhower	33:56:41	171	64:56:15	320	54:56:39	241	24:15:55	149
Desert	122:26:14	562	233:06:47	788	68:47:04	347	40:12:27	213
JFK	65:48:08	296	81:16:43	337	58:37:55	252	79:52:57	337
Totals	9,071:16:27	20,101	10,443:33:24	21,923	12,576:35:54	23,815	14,039:12:32	29,354

\*Total Hours do not include the first 25 minutes of each offload delay (2011-2012), or the first 30 minutes (2013- present)

# AMBULANCE PATIENT OFFLOAD DELAYS AND OVERALL COMPLIANCE

This data includes 2014 and 2015 Ambulance Patient Offload Delays, hours of delay, total time the ambulances and patients were delayed, ALS transports received by each hospital, compliance, and average delay time per occurrence. "Delay Hours" include any time after the initial 30 minutes in the ED have passed; "Total Delay Time" sums both the delay and the initial 30 minutes. "Compliance" represents the percentage of ALS ambulance transports that were not held on Offload Delay.

Hospital	Offload Delay Hours	Total Delay Time*	Total ALS Transports	Offload Delay Occurrences	Compliance%**	Avg Delay/ Occurrence*	
RCH	2773:05:19	6079:35:19	18111	6613	63.5%	0:55:10	
Kaiser	338:51:33	862:51:33	6060	1048	82.7%	0:49:24	
Parkview	1408:38:48	2589:08:48	6161	2361	61.7%	1:05:48	
RCRMC	1051:28:27	2460:58:27	14341	2819	80.3%	0:52:23	
Corona	2652:21:07	4265:51:07	6968	3227	53.7%	1:19:19	
Moreno Valley	451:34:23	1025:04:23	3500	1147	67.2%	0:53:37	
Menifee	824:27:25	1490:27:25	4594	1332	71.0%	1:07:08	
LLUMC – Murrieta	946:18:08	1812:18:08	5717	1732	69.7%	1:02:47	
Inland Valley	714:29:18	1568:59:18	9929	1709	82.8%	0:55:05	
Rancho Springs	79:13:52	206:43:52	4571	255	94.4%	0:48:39	
Temecula Valley	411:05:43	956:05:43	4952	1090	78.0%	0:52:38	
Hemet	3153:42:33	5660:12:33	14614	5013	65.7%	1:07:45	
San Gorgonio	374:17:20	910:17:20	6970	1072	84.6%	0:50:57	
Eisenhower	39:07:26	141:37:26	4775	205	95.7%	0:41:27	
Desert	50:21:13	207:51:13	10124	315	96.9%	0:39:35	
JFK	116:46:03	310:16:03	3498	387	88.9%	0:48:06	
Totals	15,385:48:38	30,548:18:38	124,885	30,325	75.7%	1:00:27	

#### Ambulance Patient Offload Delay Data, 2015 – Transports and Occurrences - ALS Units Only

\* Includes the first 30 minutes of each Offload Delay.

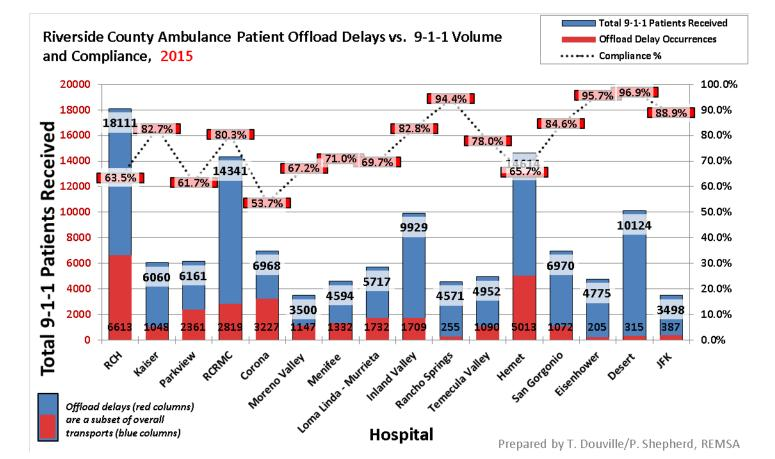
\*\* Compliance % represents the percentage of ALS ambulance transports not on Offload Delay (data includes only 9-1-1 contractual provider).

#### Ambulance Patient Offload Delay Data, 2014 - Transports and Occurrences - ALS Units Only

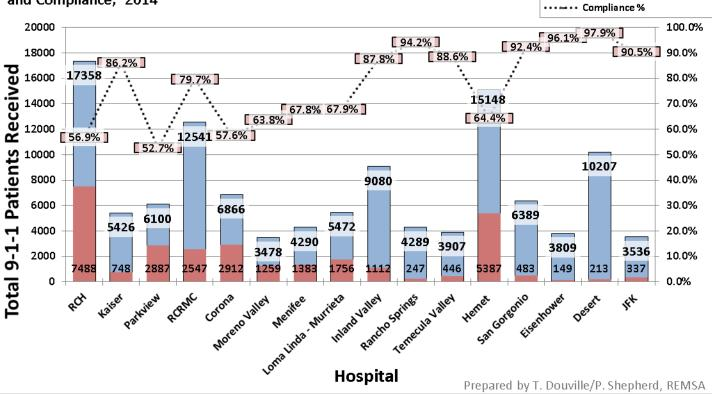
			i anopor to ar					
Hospital	Offload Delay Hours	Total Delay Time*	Total ALS Transports	Offload Delay Occurrences	Compliance%**	Avg Delay/ Occurrence*		
RCH	2984:29:25	6728:29:25	17358	7488	56.9%	0:53:55		
Kaiser	201:38:58	575:38:58	5426	748	86.2%	0:46:11		
Parkview	1694:56:01	3138:26:01	6100	2887	52.7%	1:05:14		
RCRMC	1007:19:37	2280:49:37	12541	2547	79.7%	0:53:44		
Corona	1845:33:25	3301:33:25	6866	2912	57.6%	1:08:02		
Moreno Valley	545:55:06	1175:25:06	3478	1259	63.8%	0:56:01		
Menifee	733:35:51	1425:05:51	4290	1383	67.8%	1:01:50		
LLUMC – Murrieta	963:34:24	1841:34:24	5472	1756	67.9%	1:02:55		
Inland Valley	432:21:44	988:21:44	9080	1112	87.8%	0:53:20		
Rancho Springs	76:31:30	200:01:30	4289	247	94.2%	0:48:35		
Temecula Valley	139:03:35	362:03:35	3907	446	88.6%	0:48:42		
Hemet	3112:04:15	5805:34:15	15148	5387	64.4%	1:04:40		
San Gorgonio	157:47:22	399:17:22	6389	483	92.4%	0:49:36		
Eisenhower	24:15:55	98:45:55	3809	149	96.1%	0:39:46		
Desert	40:12:27	146:42:27	10207	213	97.9%	0:41:20		
JFK	79:52:57	248:22:57	3536	337	90.5%	0:44:13		
Totals	14,039:12:32	28,716:12:32	117,896	29,354	75.1%	0:58:42		

\* Includes the first 30 minutes of each Offload Delay.

\*\* Compliance % represents the percentage of ALS Ambulance transports not on Offload Delay (data includes only 9-1-1 contractual provider).



Riverside County Ambulance Patient Offload Delays vs. 9-1-1 Volume and Compliance, 2014



Total 9-1-1 Patients Received

Offload Delay Occurrences

Ambulance Patient Offload Delays by Month: Offload Delay Time and Occurrences by hospital\* - Oct. – Dec. 2015

Hospital	Oct. '15 Delay Hours	ALS 9-1-1 Trans.	Oct'15 Offload Delays	Nov. '15 Delay Hours	ALS 9-1-1 Trans.	Nov. ′15 Offload Delays	Dec. '15 Delay Hours	ALS 9-1-1 Trans.	Dec.'15 Offload Delays
RCH	155:37:09	1572	394	105:00:58	1504	354	71:36:53	1598	281
Kaiser	13:07:44	518	54	13:03:05	463	47	20:17:38	514	67
Parkview	43:12:55	532	113	20:40:23	463	77	50:10:31	510	110
RCRMC	62:33:58	1258	175	76:53:45	1244	210	76:12:42	1256	204
Corona	139:14:42	541	182	95:44:34	585	191	155:23:14	610	198
Moreno Val.	27:08:58	280	70	19:42:17	291	69	16:33:32	290	58
Menifee	38:50:27	352	64	18:51:43	341	51	30:38:55	356	52
LLUMC –Murr.	56:50:16	448	116	43:31:09	467	101	76:10:33	461	146
Inland Valley	41:54:07	841	125	62:15:43	803	137	44:52:07	785	119
Rancho Spgs.	4:05:22	363	17	3:34:22	359	9	5:39:17	397	18
Temecula Val.	33:06:26	409	87	33:12:05	449	90	27:00:52	443	77
Hemet	173:48:43	1262	339	102:36:25	1261	271	159:12:09	1265	332
San Gorgonio	32:53:06	616	101	18:54:15	523	64	36:35:47	597	91
Eisenhower	4:20:29	310	10	1:39:57	348	12	4:39:14	397	23
Desert	2:01:00	870	17	3:43:58	858	23	4:44:03	912	32
JFK	11:38:11	293	40	13:12:37	271	30	9:35:29	316	23
Totals	840:23:33	10,465	1,904	632:37:16	10,230	1,736	789:22:56	10,707	1,831

\*Monthly Delay Time does not include the first 30 minutes of each Offload Delay occurrence.

Data for this report was provided by American Medical Response (AMR) to the Riverside County EMS Agency for review and analysis. The data represents only AMR 9-1-1 ALS resources and does not include any other ambulance companies or BLS-level service.