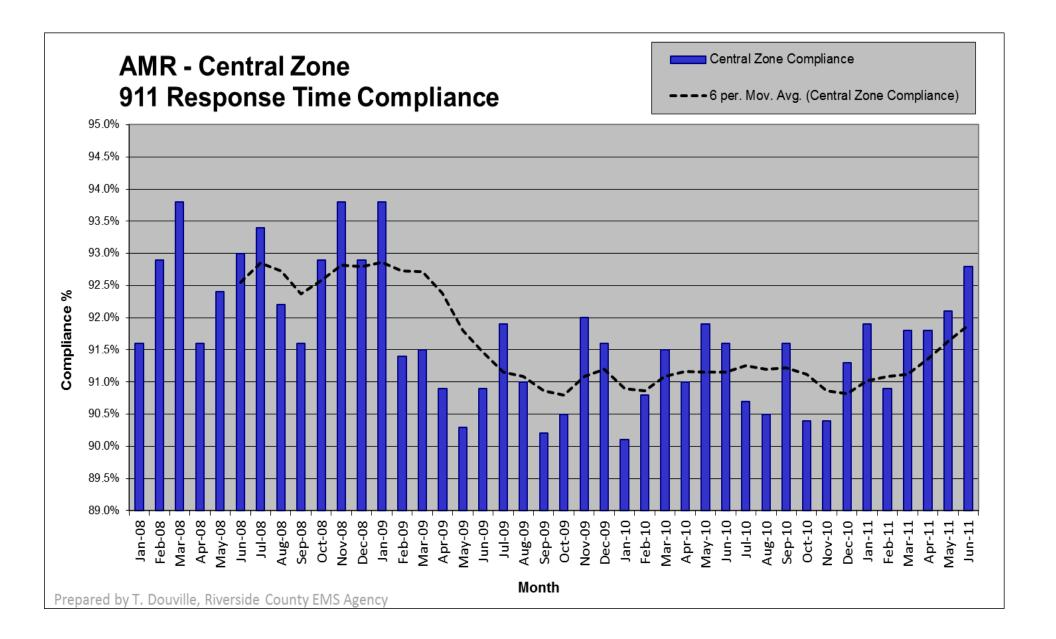


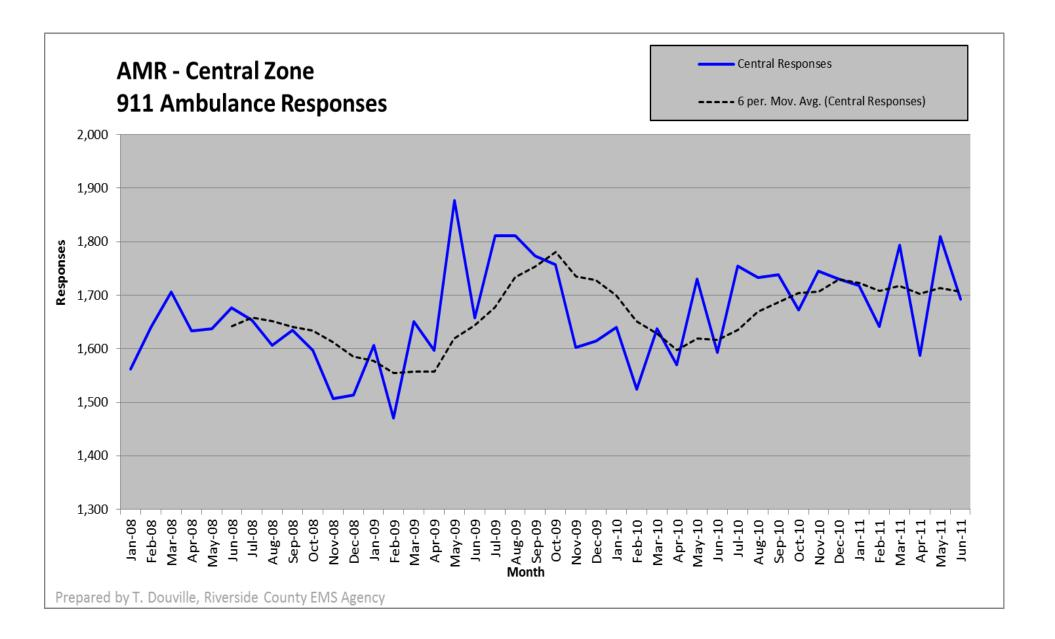
CENTRAL ZONE EMS ADMINISTRATIVE GROUP MEETING

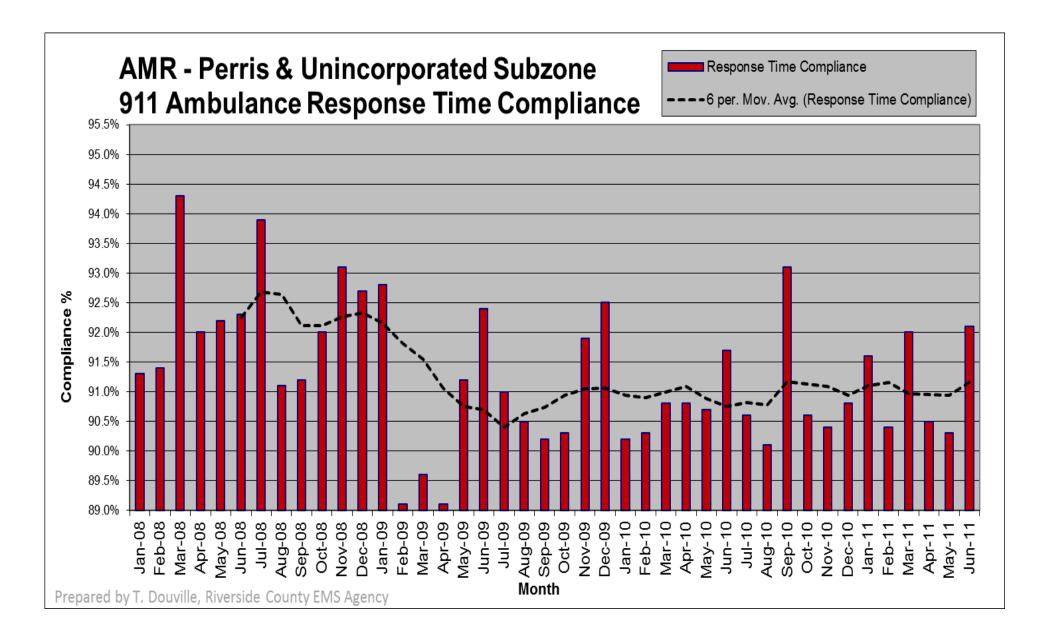
August 29, 2011

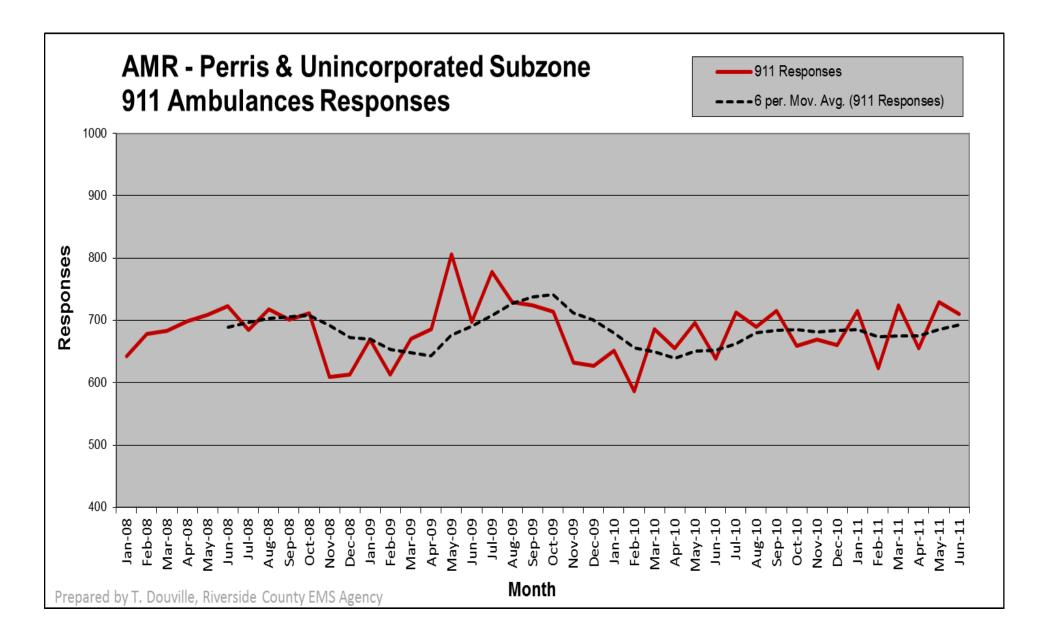
EMS Administrative Group Meeting August 29, 2011

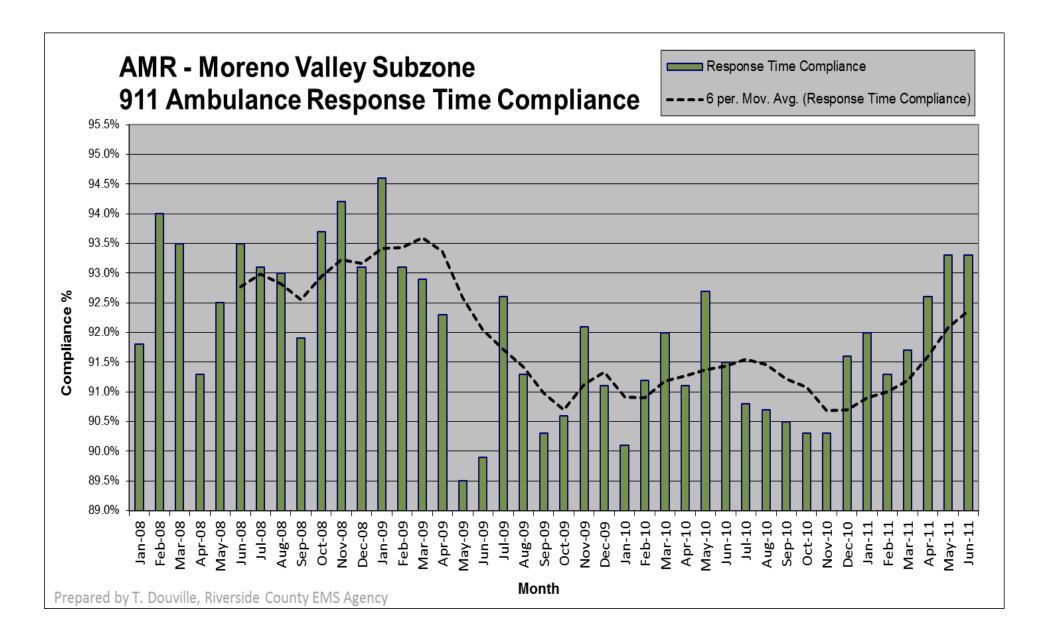
COMPLIANCE CHARTS	
Central Zone Compliance (Jan 08 - June 11)	P.3
Central Zone Responses (Jan 08 - June 11)	P.4
Perris & Unincorporated Subzone Compliance (Jan 08 - June 11)	P.5
Perris & Unincorporated Subzone Responses (Jan 08 - June 11)	P.6
Moreno Valley Subzone Compliance (Jan 08 - June 11)	P.7
Moreno Valley Subzone Responses (Jan 08 - June 11)	P.8
Central Zone vs. Subzones Compliance (Jan 11- June 11)	P.9
Central Responses >10 Minutes Late (Jan 08 - June 11)	P.10
Central Zone Response Time Exemptions (Jan 08 - June 11)	P.11
Central Zone Response Penalties - Fines (Jan – June 11)	P.12
Riverside County Penalties – Fines Distribution (2010– 2011)	P.13
AMBULANCE WAIT TIME - CHARTS	
Monthly Ambulance Wait Time Hours (2009 – 2011)	P.14
Average Monthly Wait Hours vs. Average Monthly Transports (2011)	P.15
Riverside County Average Ambulance Wait Time per Patient (2010-2011)	P.16

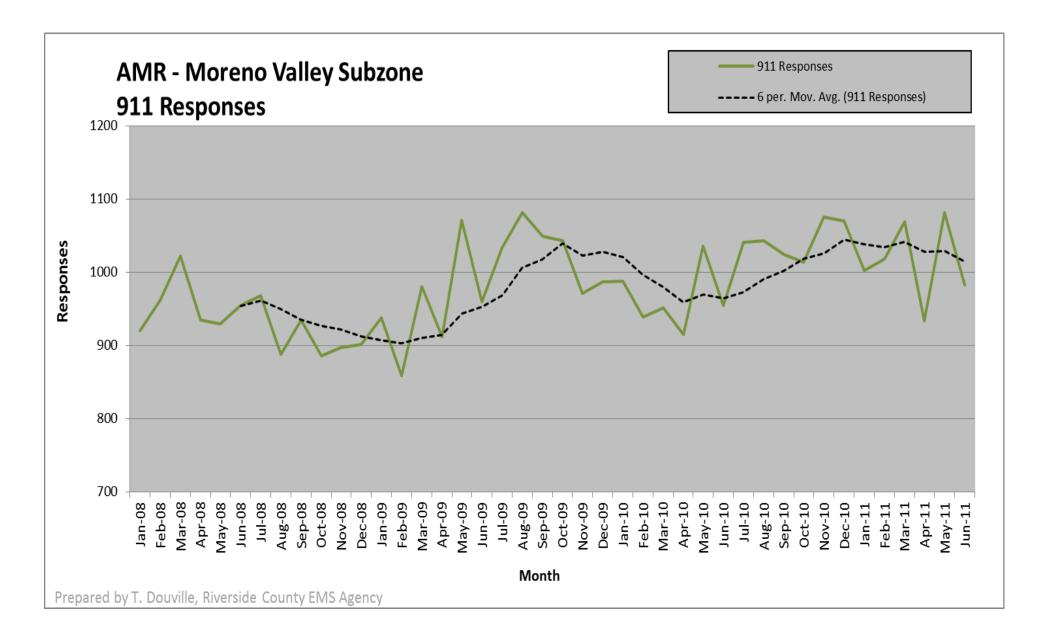


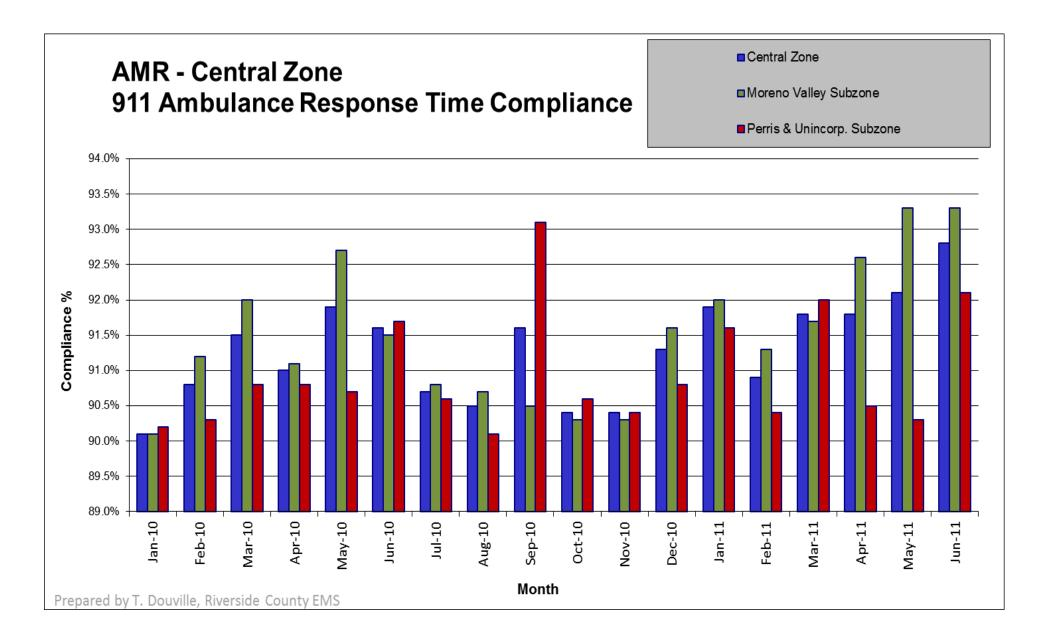


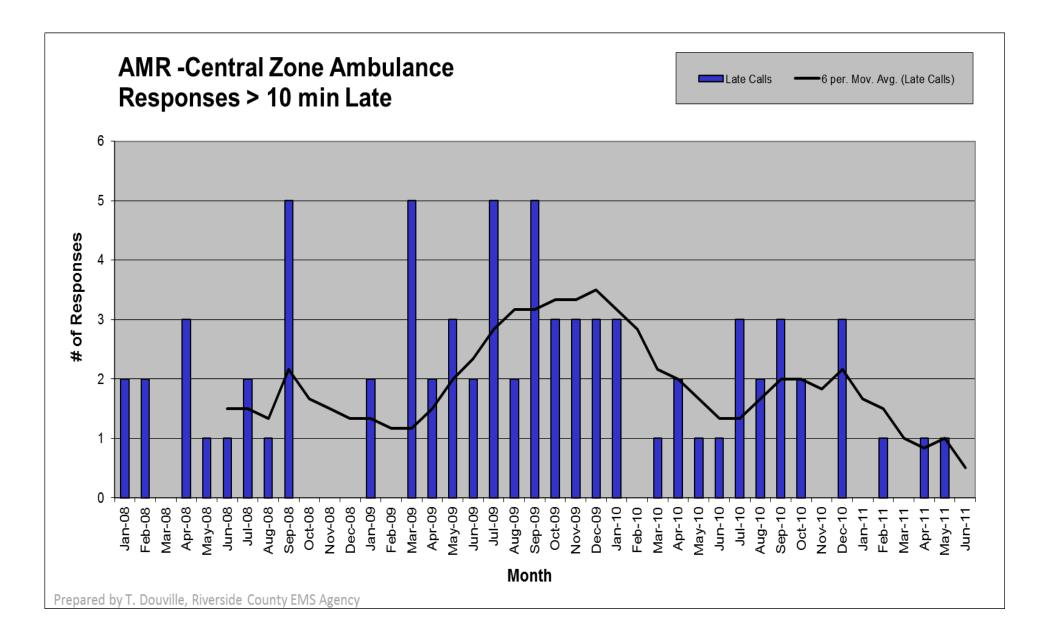


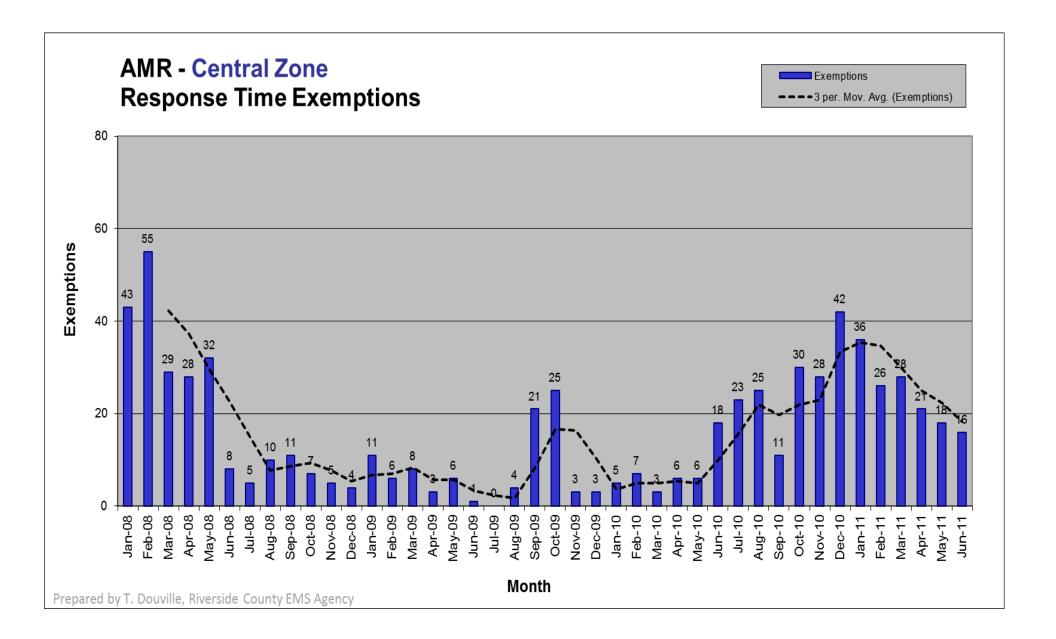












EMS Administrative Group Meeting August 29, 2011

Central		Jan-11	91.9%
< 1 Min	\$5.00	47	\$235.00
< 2 Min	\$10.00	34	\$340.00
< 3 Min	\$20.00	21	\$420.00
< 4 Min	\$50.00	15	\$750.00
< 5 Min	\$70.00	10	\$700.00
< 6 Min	\$180.00	5	\$900.00
< 7 Min	\$220.00	5	\$1,100.00
< 8 Min	\$280.00	2	\$560.00
< 9 Min	\$320.00	1	\$320.00
< 10 Min	\$360.00	0	\$0.00
< 15 Min	\$400.00	0	\$0.00
< 20 Min	\$500.00	0	\$0.00
< 30 Min	\$600.00	0	\$0.00
< 60 Min	\$1,200.00	0	\$0.00
> 60 Min	\$2,000.00	0	\$0.00
Subtotal Fines		140	\$5,325.00
MOS	\$360.00	5	\$1,800.00
Exemptions	36		\$7,125.00
Subtotal	1695	Sub	zones
Pvt. Emer.	23	Moreno Val	ley 92.0%
Total	1718	Other	91.6%

Central		Feb-11	90.9%
< 1 Min	\$5.00	54	\$270.00
< 2 Min	\$10.00	30	\$300.00
< 3 Min	\$20.00	20	\$400.00
< 4 Min	\$50.00	17	\$850.00
< 5 Min	\$70.00	11	\$770.00
< 6 Min	\$180.00	7	\$1,260.00
< 7 Min	\$220.00	7	\$1,540.00
< 8 Min	\$280.00	0	\$0.00
< 9 Min	\$320.00	2	\$640.00
< 10 Min	\$360.00	0	\$0.00
< 15 Min	\$400.00	1	\$400.00
< 20 Min	\$500.00	0	\$0.00
< 30 Min	\$600.00	0	\$0.00
< 60 Min	\$1,200.00	0	\$0.00
> 60 Min	\$2,000.00	0	\$0.00
Subtotal Fines		149	\$6,430.00
MOS	\$360.00	7	\$2,520.00
Exemptions	26		\$8,950.00
Subtotal	1629	Sub	zones
Pvt. Emer.	13	Moreno Val	ley 91.3%
Total	1642	Other	90.4%

Central		Mar-11	91.8%
< 1 Min	\$5.00	62	\$310.00
< 2 Min	\$10.00	31	\$310.00
< 3 Min	\$20.00	19	\$380.00
< 4 Min	\$50.00	11	\$550.00
< 5 Min	\$70.00	8	\$560.00
< 6 Min	\$180.00	3	\$540.00
< 7 Min	\$220.00	3	\$660.00
< 8 Min	\$280.00	4	\$1,120.00
< 9 Min	\$320.00	4	\$1,280.00
< 10 Min	\$360.00	2	\$720.00
< 15 Min	\$400.00	0	\$0.00
< 20 Min	\$500.00	0	\$0.00
< 30 Min	\$600.00	0	\$0.00
< 60 Min	\$1,200.00	0	\$0.00
> 60 Min	\$2,000.00	0	\$0.00
Subtotal Fines		147	\$6,430.00
MOS	\$360.00	5	\$1,800.00
Exemptions	28		\$8,230.00
Subtotal	1778	Subzones	
Pvt. Emer.	16	Moreno Val	ley 91.7%
Total	1794	Other	92.0%

Central		Apr-11	91.8%
	ΦE 00		
< 1 Min	\$5.00	54	\$270.00
< 2 Min	\$10.00	31	\$310.00
< 3 Min	\$20.00	15	\$300.00
< 4 Min	\$50.00	8	\$400.00
< 5 Min	\$70.00	10	\$700.00
< 6 Min	\$180.00	5	\$900.00
< 7 Min	\$220.00	5	\$1,100.00
< 8 Min	\$280.00	1	\$280.00
< 9 Min	\$320.00	1	\$320.00
< 10 Min	\$360.00	0	\$0.00
< 15 Min	\$400.00	1	\$400.00
< 20 Min	\$500.00	0	\$0.00
< 30 Min	\$600.00	0	\$0.00
< 60 Min	\$1,200.00	0	\$0.00
> 60 Min	\$2,000.00	0	\$0.00
Subtotal Fines		131	\$4,980.00
MOS	\$360.00	4	\$1,440.00
Exemptions	21		\$6,420.00
Subtotal	1578	Subzones	
Pvt. Emer.	10	Moreno Val	ley 92.6%
Total	1588	Other	90.5%

Central		May-11	92.1%
< 1 Min	\$5.00	54	\$270.00
< 2 Min	\$10.00	44	\$440.00
< 3 Min	\$20.00	22	\$440.00
< 4 Min	\$50.00	8	\$400.00
< 5 Min	\$70.00	5	\$350.00
< 6 Min	\$180.00	4	\$720.00
< 7 Min	\$220.00	2	\$440.00
< 8 Min	\$280.00	2	\$560.00
< 9 Min	\$320.00	0	\$0.00
< 10 Min	\$360.00	1	\$360.00
< 15 Min	\$400.00	1	\$400.00
< 20 Min	\$500.00	0	\$0.00
< 30 Min	\$600.00	0	\$0.00
< 60 Min	\$1,200.00	0	\$0.00
> 60 Min	\$2,000.00	0	\$0.00
Subtotal Fines		143	\$4,380.00
MOS	\$360.00	11	\$3,960.00
Exemptions	18		\$8,340.00
Subtotal	1796	Subzones	
Pvt. Emer.	14	Moreno Val	ley 93.3%
Total	1810	Other	90.3%

Central		Jun-11	92.8%
< 1 Min	\$5.00	45	\$225.00
< 2 Min	\$10.00	33	\$330.00
< 3 Min	\$20.00	23	\$460.00
< 4 Min	\$50.00	10	\$500.00
< 5 Min	\$70.00	4	\$280.00
< 6 Min	\$180.00	3	\$540.00
< 7 Min	\$220.00	1	\$220.00
< 8 Min	\$280.00	1	\$280.00
< 9 Min	\$320.00	0	\$0.00
< 10 Min	\$360.00	1	\$360.00
< 15 Min	\$400.00	0	\$0.00
< 20 Min	\$500.00	0	\$0.00
< 30 Min	\$600.00	0	\$0.00
< 60 Min	\$1,200.00	0	\$0.00
> 60 Min	\$2,000.00	0	\$0.00
Subtotal Fines		121	\$3,195.00
MOS	\$360.00	0	\$0.00
Exemptions	16		\$3,195.00
Subtotal	1682	Subzones	
Pvt. Emer.	10	Moreno Val	ley 93.3%
Total	1692	Other	92.1%

American Medical Response Fine Money Distribution Annual Report (April 2010 – March 2011)

	FINE PAYMENT %	DISTRIBUTION AMOUNT
Central Zone Total		88,856.00
City of Moreno Valley	58%	51,536.48
City of Perris	30%	26,656.80
Riverside County (Central Zone)	12%	10,662.72
Desert Zone Total		93,259.00
Riverside County (Desert zone)	25%	23,314.75
City of Palm Springs	31%	28,910.29
City of La Quinta	11%	10,258.49
City of Desert Hot Springs	23%	21,449.57
City of Coachella	10%	9,325.90
Northwest Zone Total		74,953.25
Riverside County (Northwest Zone)	51%	39,725.22
City of Corona	39%	29,231.77
City of Norco	8%	5,996.26
Pass Zone Total		19,125.25
City of Calimesa	12%	2,295.03
City of Banning	43%	8,223.86
Riverside County (Pass Zone)	13%	2,486.28
City of Beaumont	32%	6,120.08
San Jacinto / Hemet Zone Total		42,641.25
City of Hemet	57%	24,305.51
Riverside County (San Jacinto Zone)	21%	8,954.66
City of San Jacinto	22%	9,381.08
Central Zone Total		117,458.50
City of Temecula	25%	29,364.63
Riverside County (Central Zone)	20%	23,491.70
City of Lake Elsinore	16%	18,793.36
City of Murrieta	21%	24,666.29
City of Wildomar	8%	9,396.68
City of Menifee	8%	9,396.68
City of Canyon Lake	2%	2,349.17
Mountain Zone Total		6,289.50
Riverside County (Mountain Zone)	100%	6,289.50
Pre Credit – Total Fines		561,130.00
Total Credits		(118,547.25)
Total Amount for Distribution		442,582.75

